

Leading Provider of Fiber Optic Wavelength Tuning and Conditioning Solution

<u>Faraday Optical Isolator</u> FI-PS-, FI-PI- & FI-BP-

Faraday optical isolators of FI- series are built with the superior materials of large Verdet constant, high thermal conductivity, low absorption coefficient Terbium Gallium Garnet (TGG) and low temperature coefficient rare-earth-doped magnets for various applications to protect laser systems from reflection disturbances. Both free-space isolators and fiber-pigtailed versions are available.

Orientated mainly to OEM applications, free space isolators includes polarization-sensitive and polarization-insensitive versions over 1025-1085nm. A unique optics design enables the substantial compensation of the thermal selfaction due to laser absorption in high power operations, resulting in improved isolation rate as well as output light beam quality. Furthermore, the light beams in reverse direction are blocked inside and dumped to heat sinks. This eliminates possible cladding modes induced in input lead fiber protecting a source from instabilities, power spikes and permanent optical damage. Such the free space isolators or Faraday over other bands are also available over 500-1080nm on request.

Fiber-pigtailed broadband optical isolators are also available over 840nm and 1060nm bands. Broadband operation with flat-top isolation profile is achieved by integrating a 45° crystal with a 45° Faraday rotator. The wavelength dependences of polarization rotation induced by the two elements compensate each other in backward transmission, resulting in flat-top isolation profile over a wide spectral range. These isolators are well-suited for the applications with wideband light sources such as OCT systems and tunable fiber lasers.


WL Photonics also provides various other TGG-based optical isolators and Faraday rotators over 500-1080nm for custom applications.

Key Features

- ➤ High power handling
- > Broadband operation
- ➤ High isolation
- Compact design
- ➤ Both free-space and fiber-pigtailed version available.
- > Affordable cost
- > Custom solution for OEM applications



Free Space Faraday Isolator and Rotator



Fiber-Pigtailed Broadband Isolator



WL Photonics Inc.

Main Specifications of Free Space Optical Isolator (FI-PS- or PI-version)

Parameter	Polarization-Sensitive Version	Polarization-Insensitive Version
	(FI-PS-) (FI-PI-)	
Center Wavelength (λc)	Any wavelength specified within 1025-1085nm	
Operating Bandwidth	λc±5nm	
Pulsed Damage Threshold	< 10J/cm ² at 10ns	
Average Power ¹	30W	
Max. Input Beam Size @ 1/e ² Interception	1.6mm in diameter	0.75mm in diameter
Transmission @ λc	> 92%	
Polarization Dependent Loss (PDL)	N/A	<0.20dB
Isolation @ λc and 23 ^o C	>30dB	
Isolation over λc±5nm and 10 ~ 50°C	>22dB	
Input & Output Light Polarizations ²	In the same plane	In orthogonal planes
Input & Output Light Beams	Coaxially centered	
Operating Temperature	0 to 50 °C	
Storage Temperature	-10 to 60 °C	
Storage Humidity	0-90% (Non-condensing)	
Dimension	Ф30mmx45mm (L)	Ф30mmx80mm (L)
RoHS	Compliant	
Notes	¹ It is referenced for forward transmission as standard. Please specify if both forward and backward transmissions are requested. ² In orthogonal planes for FI-PS -series and in the same plane for FI-PI-series are available on request.	



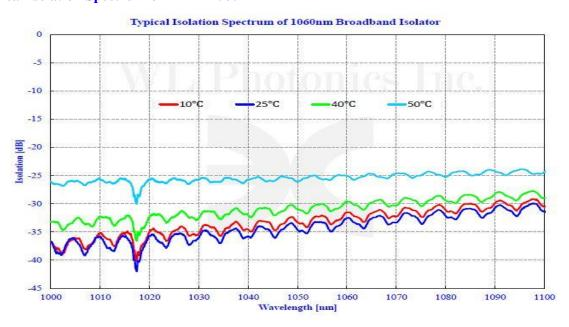


Leading Provider of Fiber Optic Wavelength Tuning and Conditioning Solutions

Main Specifications of Fiber-Pigtailed Broadband Optical Isolator (FI-BP-Version)

Parameter	Isolator for 840nm Band	Isolator for 1060nm Band
	(FI-BP-840-)	(FI-BP-1060-)
Center Wavelength (λc)	840nm	1060nm
Operating Bandwidth	±40nm	±50nm
Typical Isolation	30-32dB	
Minimum Isolation @ 23 °C	25dB	27dB
Max. Polarization-Dependent Loss @ λc and 23°C	0.15dB (SM fiber pigtail only)	
Extinction Ratio	20 dB (PM fiber pigtail inly)	
Typical Insertion Loss @ λc and 23°C	1.0dB	
Max. Insertion Loss @ 23°C	$1.7 dB \text{ over } 840 \pm 40 nm$	1.6 dB over 1060 ± 50 nm
Minimum Return Loss	50/50dB	
Max. Input Optical Power ¹	0.5W (CW)	1.0W (CW)
Max. Tensile Load of Pigtail	5N	
Pigtail Fiber Type ²	HI780	HI1060
	Panda PM780	Panda PM980
	Aligned in PM slow axes	Aligned In PM slow axes
	(fast-axis blocking)	(fast-axis blocking)
Operating Temperature	0 to 50 °C	
Storage Temperature	-10 to 60 °C	
Storage Humidity	0-90% (Non-condensing)	
Dimension	See below drawings	
RoHS	Compliant	
Notes	¹ Higher power handlings are available on request. ² Other type fibers are available on request.	

Typical Isolation Spectrum of FI-BP-1060-

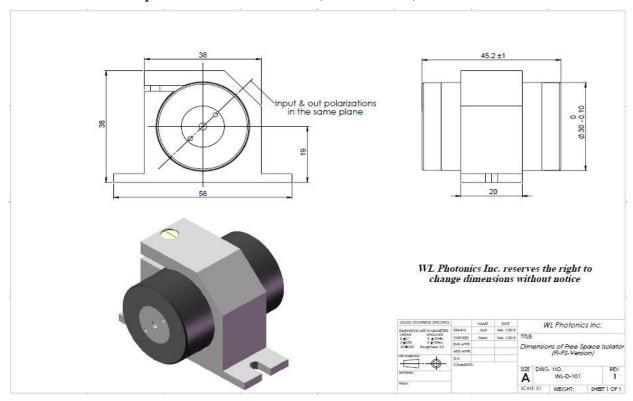






Leading Provider of Fiber Optic Wavelength Tuning and Conditioning Solution

Dimensions of Free-Space Pol.-Sensitive Isolator (FI-PS-Version)



Dimensions of Free-Space Pol.-Insensitive Isolator (FI-PI-Version)

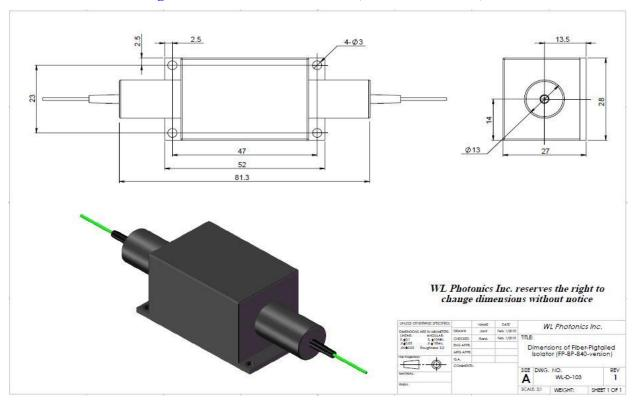




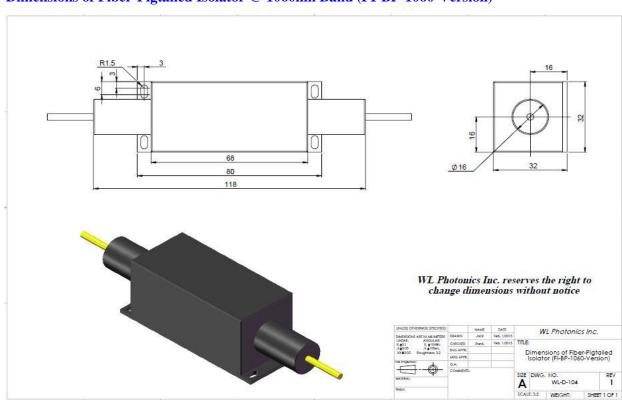


Leading Provider of Fiber Optic Wavelength Tuning and Conditioning Solution

Dimensions of Fiber-Pigtailed Isolator @ 840nm Band (FI-BP-840-Version)



Dimensions of Fiber-Pigtailed Isolator @ 1060nm Band (FI-BP-1060-Version)





Ordering Information

Part Number of Free-Space Isolator: FI-PA-B

Part Number of Free-Pigtailed Isolator: FI-BP-B-C-D/E-F

- A. S is for free space polarization-sensitive version and I is for free space polarization-insensitive
- B. Center wavelength in nanometer. 1035 is for 1035nm center wavelength, 1060 is for 1060nm center wavelength.
- C. Fiber type: SM is for single mode fiber and PM is for Panda polarization maintaining fiber (only existing for pigtail version).
- D. Pigtail cable diameter in millimeter: 0.25 is for 250 µm OD buffer fiber, 0.9 is for 900 µm OD loose tube and 3.0 is for 3.0mm OD cable (only existing for pigtail version).
- E. Pigtail length in meter: 0.5 is for 0.5m long and 1.0 is for 1M long (only existing for pigtail version).
- F. Connector type of pigtail termination, such as FC/APC, FC/UPC SC/APC or LU/UPC and 00 is for no connector (only existing for pigtail version).

Example 1: FI-PS-1035

Description: Free space high power polarization-sensitive optical isolator for 1035nm.

Example 2: FI-PI-1055

Description: Free space high power polarization-insensitive optical isolator for 1055nm.

Example 3: FI- FI-BP-840-SM-0.9/1.0-FC/UPC

Description: Fiber optic broadband polarization-insensitive isolator over 840nm±40nm with 1.0meter long, 900µm OD loose cabled HI1060 fiber pigtails terminated with FC/UPC connectors on both pigtail ends. 0.5W (CW) optical input power.

Example 4: FI- FI-BP-1060-SM-3.0/1.5-FC/APC

Description: Fiber optic broadband polarization-insensitive isolator over 1060nm±50nm with 1.5meter long, 3.0mm OD loose cabled HI1060 fiber pigtails terminated with FC/APC connectors on both pigtail ends. 1.0W (CW) optical input power.

Example 5: FI- **FI-BP-1060-PM-3.0/1.0-00**

Description: Fiber optic broadband polarization-sensitive isolator over 1060nm±50nm with 1.0meter long, 3.0mm OD loose cabled Panda PM980 fiber pigtails aligned in PM slow axes (fast-axis blocking) and no connectors on pigtail ends. 1.0W (CW) optical input power.